Quieter Home Program	Cu	IFTEW VIOLATION REVIEW	missed Approac	n Statistics	Early Turn St	atistics	Noise Compla	aints statistics	
QUIETER HOME PROGRAM									
	Quieter Hom	e Program As Of: 9/30/2024							
	Status of Homes	s							
	Added this Mon	th	5						
	Homes Complet		14						
		es to Complete in CY 2024	300						
	Homes on Wait Total Homes Co		448						
		mpleted in Multi-Family Units (USD) this Month	29,102						
	Amount spent o	in water-raining onics (osb) dits wonth	13,101	5	2000 COO 0 WILL	as Spent To Complete 1,3:			
				600	2009, 369.6 Million wa	is spent to complete 1,5.	54 nomes		\$35.0M
	Project	Estimated Construction Start	# Homes	000					233.0M
	12.5 (QNRP)	HOLD for PA	3	Mone	y Spent Completed				\$30.0M
	13.1	Summer 2024	30	500	Completed				\$30.0M
	13.2	Fall 2024	26						
QNRP: Quieter Non-Residential	13.3	Fall 2024	25	400					\$25.0M
Program	13.4	Fall 2024	23						
	13.5	Winter 2024	36						\$20.0M
	13.6	Winter 2025	33	300				As of 9/30/24	
	13.7	Winter 2025	27	_				T T	\$15.0M
	13.8	Spring 2025	26	200				<u> </u>	
	13.9	Spring 2025	30						\$10.0M
	13.10	Summer 2025	22	100 -					
	13.11	Summer 2025	41	100					\$5.0M
	13.12	Winter 2025	28						
	14.1	Spring 2026	25	2020	2021	2022	2023	2024	\$0.0M

Program Boundary Maps







2023

2024

2022

Data Di We do o that the data we release is complete, accurate and useful. However, bec take the data useful is complex, ons, inaccuracies or changes in the data.

	Quieter Home Program	Curfew Viol	ation Review	Missed Ap	oproach Statistics	Ea	arly Turn Statistics	Noise Comp	
C	URFEW VIOLATIONS								
		Curfew Violations (August - September 2024)				Annual Violations and Penalties Assessed (Year-to-Date)			
		Date, Time	Airline	Aircraft Type	Status		Year Total V	/iolations	
		8/1/2024, 01:39 AM	Air Canada	BCS3	Not Fined		2020	18	

Noise Curfew Violations: Any aircraft that departs after 11:30 p.m. and before 6:30 a.m. is subject to a penalty.

8/3/2024, 11:39 PM	Alaska Airlines	B39M	FINED - \$10,000
B/3/2024, 12:06 AM	jetBlue Airways	A321	FINED - \$12,000
B/4/2024, 11:52 PM	Delta Air Lines	A321	FINED - \$10,000
B/5/2024, 12:04 AM	Delta Air Lines	A21N	FINED - \$10,000
B/8/2024, 11:30 PM	Delta Air Lines	A21N	FINED - \$10,000
8/11/2024, 11:43 PM	Spirit Airlines	A320	FINED - \$6,000
8/13/2024, 03:28 AM	Waste Connections US Inc.	F900	FINED - \$2,000
B/18/2024, 11:31 PM	United Airlines	B39M	FINED - \$2,000
8/18/2024, 11:46 PM	United Airlines	B738	FINED - \$6,000
8/23/2024, 11:39 PM	American Airlines	A21N	Not Fined
B/29/2024, 11:30 PM	American Airlines	A321	Not Fined
9/2/2024, 11:34 PM	jetBlue Airways	A320	Not Fined
9/6/2024, 11:58 PM	Flexjet	CL30	Pending Review
9/8/2024, 12:46 AM	Alaska Airlines	B39M	Pending Review
9/23/2024, 12:35 AM	SkyWest Airlines	E75L	Pending Review
9/24/2024, 12:08 AM	Alaska Airlines	B739	Pending Review
9/29/2024. 11:58 PM	United Airlines	B38M	Pending Review



18

52

89

2021

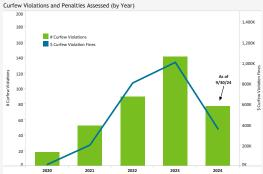
2022

Noise Complaints Statistics

\$16,000

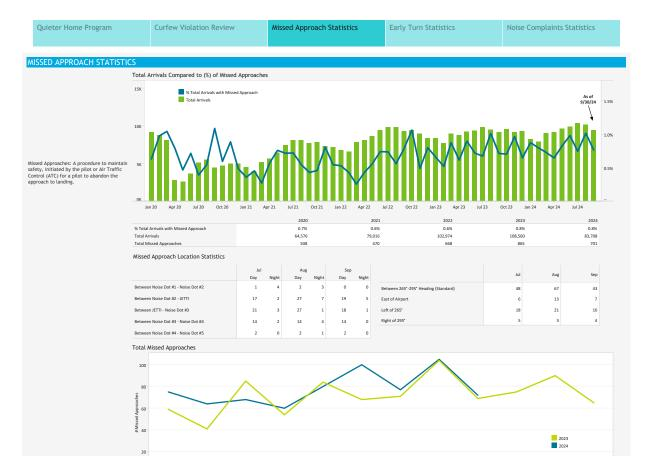
\$204,000

\$804,000



Data Disclaimer: We do our best to ensure that the data we release is complete, accurate and useful. However, because we do not create the data, and because the processing required to make the data useful is complex, we are not liable for omissions, inaccuracies or changes in the data.

Airline Category A - Air C - Cargo G - G/A M - Mil Jations 331 10 32 1 # Curfew Violations \$ Curfew Violation Fines \$2,322,000 \$2,000 \$58,000 \$2,000



Data Disclaimer: We do our best to ensure that the data we release is complete, accurate and useful. However, because we do not create the data, and because the processing required to make the data useful is complex, we are not liable for omissions, inaccuracies or changes in the data.

May

Jun

Jul

Aug

Sep

Oct

Nov


Dec

Apr

0 Jan

Feb

Mar



UPS Airlines

WAIN ACQUISITIONS LLC

Desert Jet

1

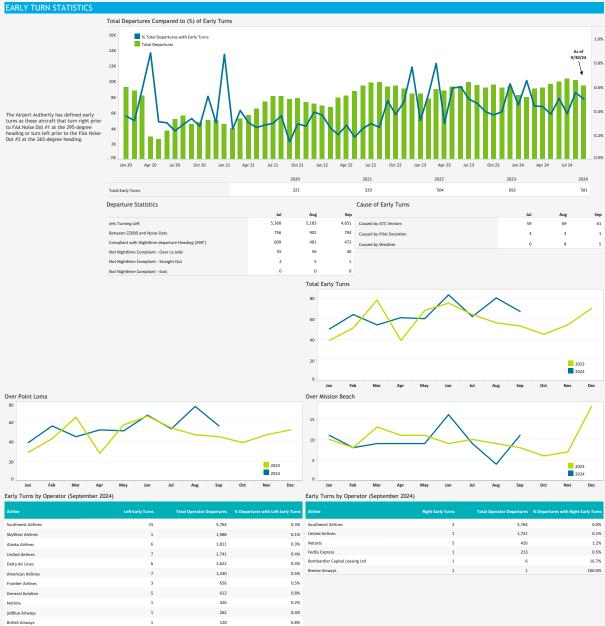
1

80

6

2

Missed Approach Statistics



50.0% Data Disclaimer: We do our best to ensure that the data we release is complete, ac eful. However, beca use we do not create the data, and because the processing required to make the data useful is complex, we are not liable for omissions, inaccuracies or changes in the data.

1.3%

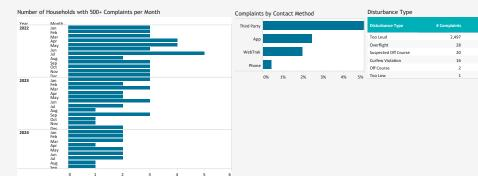
16.7%

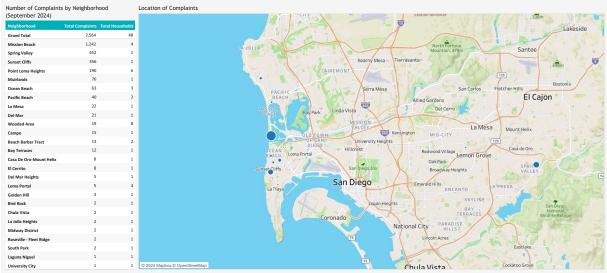
Missed Approach Statistics

97.4% 1.1% 0.8% 0.6% 0.1% 0.0%



The Authority reports all complaints.





Data Disclaimer: We do our best to ensure that the data we release is complete, accurate and useful. However, because we do not create the data, and because the processing required to make the data useful is complex, we are not liable for omissions, inaccuracies or changes in the data