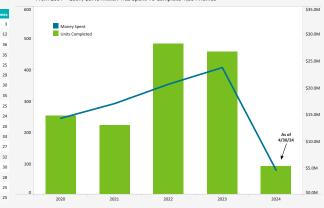
Quieter Home Program	Curfew Violation Review	Missed Approach Statistics	Early Turn Statistics	Noise Complaints Statistics

OLUETER HOME PROCESA

Quieter Home Program As Of: 4/30/2024	
Status of Homes	
Added this Month	2
Homes Completed this Month	36
Estimated Homes to Complete in CY 2024	300
Homes on Wait List	430
Total Homes Completed	5,69
Amount Spent on Multi-Family Units (USD) this Month	165.41

From 2001 – 2009, \$89.8 Million Was Spent To Complete 1,334 Homes

Project	Estimated Construction Start	# Hom
12.5 (QNRP, H)	Winter 2024	
12.8	In Process	:
12.9	In Process	3
12.10	In Process	
12.11	In Process	
12.12	Spring 2024	1
13.1	Summer 2024	3
13.2	Summer 2024	1
13.3	Summer 2024	
13.4	Fall 2024	1
13.5	Winter 2024	
13.6	Winter 2025	
13.7	Winter 2025	1
13.8	Spring 2025	
13.9	Spring 2025	3
13.10	Summer 2025	
13.11	Summer 2025	
13.12	Fall 2025	



Program Boundary Maps

QNRP: Quieter Non-Residential Program







Data Disclaimer: We do our best to ensure that the data we release is complex, accurate and unful. However, because we do not create the data, and because the processing required to make the data unful is complex, we are not liable for omissions, inaccuracies or changes in the data.

CURFEW VIOLATIONS

Curfew Violations (March - April 2024) Annual Violations and Penalties Assessed (Year-to-Date) 3/13/2024, 12:04 AM Pending Review SkyWest Airlines E75L 2020 52 3/15/2024, 12:36 AM jetBlue Airways A321 Pending Review 2021 3/21/2024, 11:50 PM Alaska Airlines B39M Pending Review 2022 3/24/2024, 11:46 PM A321 Pending Review 2023 141 3/25/2024, 04:05 AM Allegiant Air A319 Pending Review 2024 21 3/30/2024, 11:30 PM American Airlines B38M Pending Review 4/6/2024, 11:30 PM Pending Review G - G/A M - Mil 4/6/2024, 12:04 AM Air Canada BCS3 Pending Review Violations by Airline Category (2020 - Present) 4/10/2024, 12:24 AM Pending Review 4/12/2024, 12:01 AM Delta Air Lines A321 Pending Review Pending Review 4/17/2024, 11:50 PM American Airlines A321

Pending Review

Noise Curfew Violations: Any aircraft that departs after 11:30 p.m. and before 6:30 a.m. is subject to a penalty.



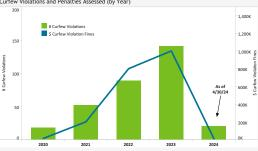
\$204,000

\$804,000

\$10,000

Curfew Violations and Penalties Assessed (by Year)

4/20/2024, 03:11 AM



GLF5

Airline Category	# Curfew Violations	\$ Curfew Violation Fines
A - Air	279	\$1,980,000
C - Cargo	10	\$2,000
G-G/A	30	\$52,000
M - Mil	1	\$2.000

Data Disclaimer: We do our best to ensure that the data we release is complete, accurate and useful. However, because we do not create the data, and because the processing required to make the data useful is complex, we are not liable for omissions, inaccuracies or changes in the data.

MISSED APPROACH STATISTICS



Missed Approach Location Statistics

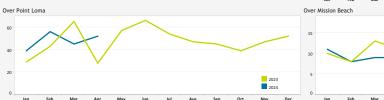
	Feb	Mar		Apr			Feb	Mar	Apr
	Day Night	Day	Night	Day	Night		reb	Mar	Apr
Between Noise Dot #1 - Noise Dot #2	2	1	0	0	0	Between 265*-295* Heading (Standard)	34	34	33
Between Noise Dot #2 - JETTI	19	18	1	11	2	East of Airport	17	19	6
Between JETTI - Noise Dot #3	13	14	0	20	0	Left of 265*	9	13	17
Between Noise Dot #3 - Noise Dot #4	9	10	0	16	0	Right of 295°	3	1	4
Returne Noice Det #4 Noice Det #E		2	- 1						


Total Missed Approaches



Data Disclaimer: We do our best to ensure that the data we release is complete, accurate and useful. However, because we do not create the data, and because the processing required to make the data useful is complex, we are not liable for omissions, inaccuracies or changes in the data.

EARLY TURN STATISTICS Total Departures Compared to (%) of Early Turns 14K % Total Departures with Early Turns Total Departures 12K 10K The Airport Authority has defined early turns as those aircraft that turn right prior to FAA Noise Dot #1 at the 295-degree heading or turn left prior to the FAA Noise Dot #3 at the 265-degree heading. Total Early Turns Departure Statistics Cause of Early Turns 3,691 4,356 4,693 Caused by ATC Vectors Jets Turning Left Between ZZ000 and Noise Dots 392 Caused by Pilot Deviation Compliant with Nighttime departure Heading (290° 283 421 517 Caused by Weather 11 Not Nighttime Compliant - Over La Jolla Not Nighttime Compliant - Straight Out Not Nighttime Compliant - East 32 28 Total Early Turns





2023

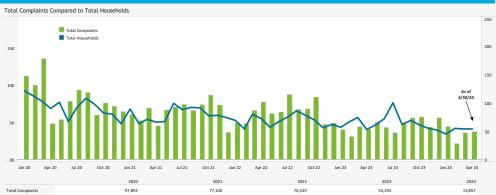
Early runs by Operator (April 2024)						
Airline		Total Operator Departures	% Departures with Left Early Turns			
Southwest Airlines	13	5,541	0.2%			
SkyWest Airlines	2	1,965	0.1%			
United Airlines	10	1,734	0.6%			
Alaska Airlines	2	1,717	0.1%			
Delta Air Lines	6	1,545	0.4%			
American Airlines	10	1,459	0.7%			
General Aviation	2	723	0.3%			
Frontier Airlines	2	543	0.4%			
NetJets	2	396	0.5%			
jetBlue Airways	2	259	0.8%			

s	Airline	Right Early Turns	Total Operator Departures	% Departures with Right Early Turns
6	SkyWest Airlines	2	1,965	0.1%
6	Alaska Airlines	1	1,717	0.1%
b	Delta Air Lines	1	1,545	0.1%
6	General Aviation	3	723	0.4%
5	Flexjet	1	109	0.9%
,	DRCT II LLC	1	2	50.0%

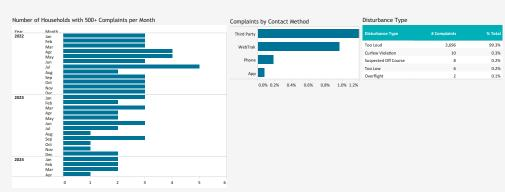
Data Disclaimer: We do our best to ensure that the data we release is complete, accurate and useful. However, because we do not create the data, and because the processing required to make the data useful is complex, we are not liable for omissions, inaccuracies or changes in the data

Early Turns by Operator (April 2024)

NOISE COMPLAINT STATISTICS



The Authority reports all complaints.



Number of Complaints by Neighborhood (April 2024) Location of Complaints Grand Total 3,722 2,234 Santee 426 332 Spring Valley Sunset Cliffs Ocean Beach Point Loma He 151 Bird Rock Serra Mesa El Cajon Beach Barber Tract Del Mar La Jolla Heights La Mesa La Mesa Mount Helix 805 Ke Pacific Beach Loma Portal Wooded Area Lemon Grov La Jolla Alta Del Mar Heights San Diego La Jolla Mesa Lower Hermosa South Park Coronado 75 La Playa Middletown

Data Disclaimer: We do our best to ensure that the data we release is complete, accurate and useful. However, because we do not create the data, and because the processing required to make the data useful is complex, we are not liable for omissions, inaccuracies or changes in the data