QUIETER HOME PROGRA	м										
QUILTER HOME TROOMA		Program As Of: 3/31/2023								-	
SAN DIEGO	Status of Homes										
	Added this Month		8								
LET'S GO.											
	Homes Completed this Month		39								
	Estimated Homes to Complete in CY 2023		400								
	Homes on Wait List		484								
	Total Homes Completed Amount Spent on Multi-Family Units (USD) this Month		5,243								
			112,380								
	Project	Estimated Construction Start	# Homes	700	rom 2001 – 2009, \$89.	8 Million Was Sj	pent To Complete 1	, 334 Homes		\$30	
	11.4 (QNRP)	In Process	1	600 500 400 300	_						
	11.7	In Process In Process	53		Money Spent Units Completed					\$25.	
	11.8	In Process	32								
	11.10	In Process	142								
	11.10	Spring 2023	48								
NRP: Quieter Non-Residential ogram	11.12	In Process	52							\$20	
05.000	12.1	Summer 2023	33								
	12.2	Spring 2023	35								
	12.3	Summer 2023	37						As of		
	12.4 (QNRP)	Winter 2024	3						3/31/23	,	
	12.5 (QNRP)	Spring 2024	3								
	12.6	Fall 2023	62	35 200 41 39 25 32							\$10.
	12.7	Fall 2023							•		
	12.8	Winter 2023									
	12.9	Spring 2024									
	12.10	Winter 2024								\$5.0	
	12.11	Spring 2024 Summer 2024									
	12.12	Summer 2024 Summer 2024	32								
	13.01	Summer 2024 Summer 2024	33	0	2019	2020	2021	2022	2023	\$0.0	

Missed Approach Statistics

Early Turn Statistics

Noise Complaints Statistics

Curfew Violation Review

Program Boundary Maps

Quieter Home Program



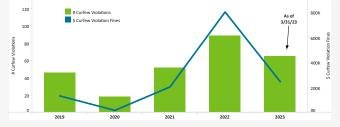
Data Disclaimer: We do our best to ensure that the data we release is complete, accurate and useful. However, because we do not create the data, and because the processing required to make the data useful is complex, we are not liable for omissions, inaccuracies or changes in the data.

	Curfew Vie
	Date, Time
SANDIEGO	2/4/2023, 01
LET'S GO.	2/9/2023, 12

Noise Curfew Violations: Any aircraft that departs after 11:30 p.m. and before 6:30 a.m. is subject to a penalty.

	Curfew Violations (February - March 2023)					Annual Violations and Penalties Assessed (Year-to-Date)					
Date, Time Ai	irline	Aircraft Type	Status	Year	Total Violations	Fines Assessed					
2/4/2023, 01:48 AM Ar	merican Airlines	A21N	Not Fined	2019	46	\$132,000					
2/9/2023, 12:44 AM Ar	merican Airlines	A21N	Not Fined	2020	18	\$16,000					
2/18/2023, 11:56 PM Fr	rontier Airlines	A20N	FINED - \$4,000	2021	52	\$204,000					
2/20/2023, 12:17 AM Fr	rontier Airlines	A20N	FINED - \$12,000	2022	89	\$804,000					
2/21/2023, 12:04 AM Fr	rontier Airlines	A320	FINED - \$20,000	2023	65	\$246,000					
2/22/2023, 12:27 AM je	etBlue Airways	A320	FINED - \$30,000								
2/23/2023, 11:48 PM D	elta Air Lines	B738	FINED - \$2,000								
2/24/2023, 11:30 PM AI	laska Airlines	B739	Not Fined								
2/24/2023, 11:33 PM Fr	rontier Airlines	A20N	Not Fined								
2/24/2023, 11:34 PM Sk	kyWest Airlines	E170	Not Fined								
2/25/2023, 11:31 PM Fr	rontier Airlines	A20N	FINED - \$20,000								
2/25/2023, 11:43 PM Sp	pirit Airlines	A20N	FINED - \$2,000								
2/25/2023, 11:51 PM je	etBlue Airways	A320	FINED - \$50,000								
2/25/2023, 12:01 AM je	etBlue Airways	A320	Not Fined								
2/25/2023, 12:22 AM Fr	rontier Airlines	A20N	FINED - \$20,000								
2/26/2023, 11:41 PM Fr	rontier Airlines	A20N	FINED - \$20,000								
2/27/2023, 11:47 PM je	etBlue Airways	A320	FINED - \$50,000	Airline Category							
3/1/2023, 11:54 PM Fr	rontier Airlines	A20N	Pending Review	C - Cargo							
3/10/2023, 11:35 PM Fr	rontier Airlines	A20N	Pending Review	G - G/A M - Mil							
3/10/2023, 11:41 PM A	merican Airlines	A21N	Pending Review	Violations by Airline Category	Fines Assessed	by Airline Category					
3/10/2023, 11:42 PM D	elta Air Lines	B753	Pending Review	(2020 - Present)	(2020 - Present)					
3/10/2023, 11:48 PM AI	laska Airlines	B39M	Pending Review			18,000 2,000					
3/11/2023, 11:30 PM At	merican Airlines	A321	Pending Review	26 1	2,000	2,000					
	merican Airlines	B738	Pending Review								
	Inited Airlines	B39M	Pending Review								
3/11/2023, 11:35 PM Fr	rontera Flight Holdings Inc	A21N	Pending Review	188		1,218.000					
	rontier Airlines	A20N	Pending Review			1,218,000					
	elta Air Lines	A21N	Pending Review								
3/13/2023, 12:01 AM Fr	rontier Airlines	A20N	Pending Review	Airline Category A - Air	# Curfew Violations	\$ Curfew Violation Fines \$1,218,000					
	elta Air Lines	B753	Pending Review	C - Cargo	9	\$2,000					
	pirit Airlines	A20N	Pending Review	G - G/A M - Mil	26	\$48,000 \$2,000					
	pirit Airlines	A320	Pending Review								
	laska Airlines	B738	Pending Review								
	Inited Airlines	8739	Pending Review								
	laska Airlines	B39M	Pending Review								
	aska Airlines etBlue Airways	A321	Pending Review Pending Review								
		A321 A20N	Pending Review								
	rontier Airlines		Pending Review Pending Review								
	merican Airlines	A321	-								
	rontera Flight Holdings Inc	A21N	Pending Review								
	etBlue Airways	A320	Pending Review								
1 1 1 1	etBlue Airways	A320	Pending Review								
	merican Airlines	A21N	Pending Review								
	kyWest Airlines	E170	Pending Review								
	rontier Airlines	A20N	Pending Review								
	IR METHODS CORP	A21N	Pending Review								
3/29/2023, 11:57 PM je	etBlue Airways	A320	Pending Review								
3/31/2023, 11:48 PM A	laska Airlines	B739	Pending Review								
3/31/2023, 12:30 AM AI	merican Airlines	A321	Pending Review								
, ,,, A											

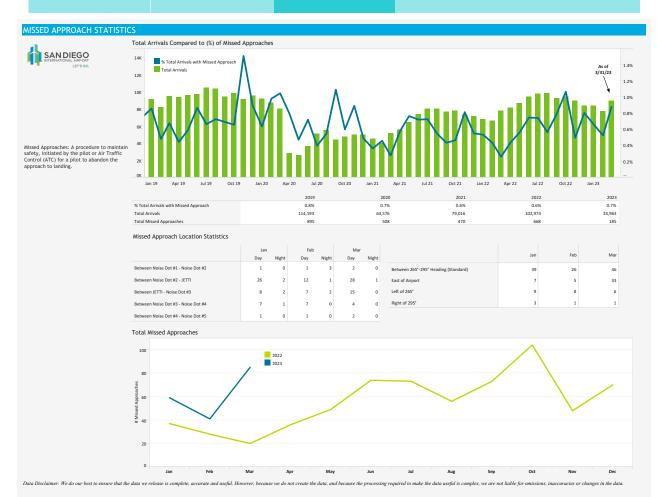
Curfew Violations and Penalties Assessed (by Year)



Data Disclaimer: We do our best to ensure that the data we release is complete, accurate and useful. However, because we do not create the data, and because the processing required to make the data useful is complex, we are not liable for omissions, inaccuracies or changes in the data.

Curfew Violation Review

Missed Approach Statistics



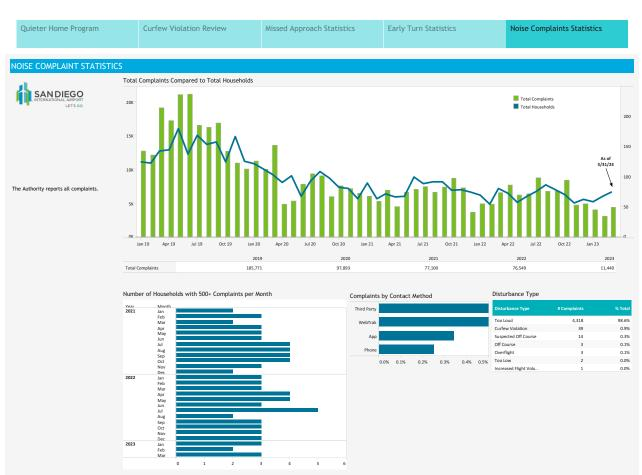


Lyddon Aero Center Inc FE 5272 LLC

Missed Approach Statistics



Data Disclaimer: We do our best to ensure that the data we release is complete, accurate and useful. However, because we do not create the data, and because we do not create the data. ause the processing required to make the data useful is complex, we are not liable for omissions, inaccuracies or changes in the data.



Number of Complaints by Neighborhood Location of Complaints

March 2023)				D. C. S. L
Neighborhood	Total Complaints Total I		La Jolla Shores	Carlton Hills
Grand Total	4,380	74	La Jolia	- Da
Mission Beach	1,898	2	North Fortuna	
Point Loma Heights	939	9	LA JOLLA North Claremont Mountain, 379m	Si
Spring Valley	656	1	LA JOLLA North Clairemont Kearny Mesa Tierrasanta	
Bird Rock	188	5		125
Sunset Cliffs	152	7	CLAIREMONT	Not Phy
acific Beach	107	3	Pyles View	
Bay Terraces	100	1	Peak 426m	
Muirlands	57	2	PACIFIC Serra Mesa NAVAJO San Carlos	Fletcher Hills
Del Mar	54	1	BEACH	
a Jolla Heights	45	1		and lent
Cean Beach	35	1	MISSOON Linda Vista Del Cerro	1 1 5
oma Portal	32	9		Grossmont
l Cerrito	27	1	MISSION San Diego State	
each Barber Tract	23	2	VALLEY University La V	esa Mount H
looded Area	11	6	Rolando	1. 1-5
el Mar Heights	10	1	Mission Hills University Heights CITY	SAL IS-
lidway District	7	2	Hillcrest HEIGHTS Reduced Village	Casa de
liddletown	6	1	BGACH . Lema Portal Five Points Lemon Gru	ove
a Mesa	5	2	Oak Park	Bancroft P
a Playa	4	2	Sunset Cliffs San Diego Zoo Broadway Heights	
oseville-Fleet Ridge	4	2		125
ower Hermosa	3	1	San Diego Emeraid Hills	TORK
oint Loma	3	2	La Playa ENCANTO	LA PRESA
Iniversity City	3	1		La Presa
a Jolla Village	2	1	+ Logan Heights "SKYLIN	
aguna Niguel	2	1	+ Logan Heights BAY •	
outh Park	2	2	TERRACES	
ankers Hill	1	1	Fort Rosecrans Coronado	A Ch.
ity Heights	1	1	National City PARADISE HILLS	14
a Jolla Mesa	1	1	Si S	nnyside
ittle Italy	1	1	75 Lincoln Acres	12 24
Point Loma Heights	1	1	© 2023 Mapbox © OpenStreetMap	Fact