Quieter Home ProgramCurfew Violation ReviewMissed Approach StatisticsEarly Turn StatisticsNoise Complaints Statistics

QUIETER HOME PROGRAM



Quieter Home Program As Of: 2/28/2023

Status of Homes	
Added this Month	5
Homes Completed this Month	35
Estimated Homes to Complete in CY 2023	400
Homes on Wait List	511
Total Homes Completed	5,204
Amount Spent on Multi-Family Units (USD) this Month	25,608

From 2001 – 2009, \$89.8 Million Was Spent To Complete 1,334 Homes

Project	Estimated Construction Start	# Homes	700				
11.4 (QNRP)	In Process	1					
11.7	In Process	53	600	Money Spent			
11.8	In Process	112		Units Completed			
11.9	In Process	32					
11.10	In Process	142	500				
11.11	Spring 2023	48					
11.12	In Process	52					
12.1	Summer 2023	33	400				
12.2	Spring 2023	35					
12.3	Summer 2023	37					
12.4 (QNRP)	Winter 2024	3	300				
12.5 (QNRP)	Spring 2024	3					
12.6	Fall 2023	62					
12.7	Fall 2023	35	200				
12.8	Winter 2023	12					
12.9	Spring 2024	41					
12.10	Winter 2024	39	100				
12.11	Spring 2024	25					
12.12	Summer 2024	40	0				
13.1	Summer 2024	43		2019	2020	2021	

QNRP: Quieter Non-Residential Program

Program Boundary Maps







\$25.0M

\$20.0M

\$15.0M

\$5.0M

Data Disclaimer: We do our best to ensure that the data we release is complete, accurate and useful. However, because we do not create the data, and because the processing required to make the data useful is complex, we are not liable for omissions, inaccuracies or changes in the data.

CURFEW VIOLATIONS



Noise Curfew Violations: Any aircraft that departs after 11:30 p.m. and before 6:30 a.m. is subject to a penalty.

Curfew Violations (January - February 2023) Annual Violations and Penalties Assessed (Year-to-Date) 1/1/2023, 11:33 PM Alaska Airlines B739 Pending Review 2019 46 \$132,000 1/1/2023, 12:06 AM jetBlue Airways A320 Pending Review 2020 \$16,000 1/2/2023, 11:52 PM Alaska Airlines B739 Pending Review 2021 52 \$204,000 1/2/2023, 12:35 AM jetBlue Airways A321 Pending Review 2022 \$804,000 1/3/2023, 11:30 PM Pending Review 2023 33 1/3/2023, 11:32 PM A321 1/3/2023, 11:35 PM B752 1/3/2023, 11:38 PM Alaska Airlines B739 Pending Review 1/3/2023, 11:40 PM Delta Air Lines A21N Pending Review 1/3/2023, 11:55 PM American Airlines A321 Pending Review 1/3/2023, 12:25 AM Alaska Airlines B739 Pending Review 1/4/2023, 12:26 AM Alaska Airlines B738 Airline Category A - Air 1/7/2023, 11:33 PM Delta Air Lines B738 Pending Review G - G/A M - Mil C - Cargo 1/15/2023, 12:13 AM A321 Pending Review Violations by Airline Category (2020 - Present) Fines Assessed by Airline Category (2020 - Present) 1/24/2023, 01:33 AM FedEx B752 Pending Review 48,000 2,000 2/4/2023, 01:48 AM American Airlines A21N Pending Review 2/9/2023, 12:44 AM American Airlines A21N Pending Review 2/18/2023, 11:56 PM Pending Review 2/20/2023, 12:17 AM Pending Review 2/21/2023, 12:04 AM Pending Review Frontier Airlines A320 972,000 2/22/2023, 12:27 AM ietBlue Airways A320 Pending Review 2/23/2023, 11:48 PM B738 Airline Category # Curfew Violations \$ Curfew Violation Fines \$972,000 A - Air 156 \$2,000 2/24/2023, 11:33 PM A20N Frontier Airlines G-G/A \$48,000 2/24/2023, 11:34 PM SkyWest Airlines E170 Pending Review \$2,000 2/25/2023, 11:31 PM Frontier Airlines A20N Pending Review

Curfew Violations and Penalties Assessed (by Year)

Spirit Airlines

jetBlue Airways

Frontier Airlines

A20N

A320

A20N

A20N

2/25/2023, 11:43 PM

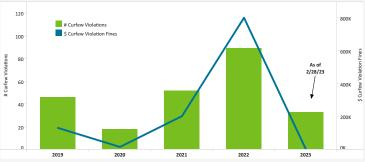
2/25/2023, 11:51 PM 2/25/2023, 12:01 AM

2/25/2023, 12:22 AM

2/26/2023, 11:41 PM

2/27/2023, 11:47 PM

Curfew Violation Review



Data Disclaimer: We do our best to ensure that the data we release is complete, accurate and useful. However, because we do not create the data, and because the processing required to make the data useful is complex, we are not liable for omissions, inaccuracies or changes in the data.

Pending Review

Pending Review

Pending Review

Pending Review

MISSED APPROACH STATISTICS



Missed Approaches: A procedure to maintain safety, initiated by the pilot or Air Traffic Control (ATC) for a pilot to abandon the approach to landing.



Missed Approach Location Statistics

	Dec		Jan		Feb					
	Day	Night	Day	Night	Day	Night		Dec	Jan	Feb
Between Noise Dot #1 - Noise Dot #2	0	0	1	0	1	3	Between 265°-295° Heading (Standard)	43	39	26
Between Noise Dot #2 - JETTI	19	5	26	2	12	1	East of Airport	15	7	5
Between JETTI - Noise Dot #3	17	2	8	2	7	2	Left of 265°	11	9	8
Between Noise Dot #3 - Noise Dot #4	6	1	7	1	7	0	Right of 295"	1	3	1
Between Noise Dot #4 - Noise Dot #5	1	0	1	0	1	0				

Total Missed Approaches




Data Disclaimer: We do our best to ensure that the data we release is complete, accurate and useful. However, because we do not create the data, and because the processing required to make the data useful is complex, we are not liable for omissions, inaccuracies or changes in the data.

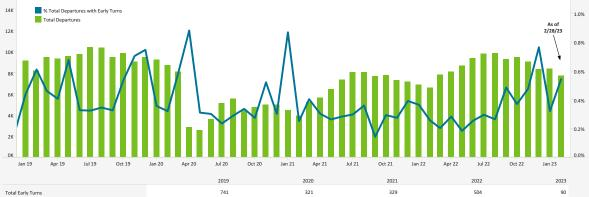
EARLY TURN STATISTICS



The Airport Authority has defined early turns as those aircraft that turn right prior to FAA Noise Dot #1 at the 295-degree heading or turn left prior to the FAA Noise Dot #3 at the 265-degree heading.

Early Turns by Operator (February 2023)





Departure Statistics				Cause of Early Turns		
	Dec	Jan	Feb		Dec	Jan
Jets Turning Left	4,080	3,534	3,635	Caused by ATC Vectors	64	38
Between ZZ000 and Noise Dots	616	510	576	Caused by Pilot Deviation	3	1
Compliant with Nighttime departure Heading (290*)	440	341	335	Caused by Weather	8	0
Not Nighttime Compliant - Over La Jolla	54	17	12			
Not Nighttime Compliant - Straight Out	4	1	1			
Not Nighttime Compliant - East	3	37	21			





Over	Mission E	Beach										
15				2022		\wedge			<u> </u>			
10		>	_/	<u> </u>	/	/`	\				/	<u>'</u>
5												
	Jan	Feb	Mar	Apr	May	Jun	Jul	Aug	Sep	Oct	Nov	Dec
Early	Turns by	/ Operato	r (Februa	ry 2023)								

Early runns by operator (rebraary			
Airline	Left Early Turns	Total Operator Departures	% Departures with Left Early Turns
Southwest Airlines	10	5,068	0.2%
SkyWest Airlines	2	1,414	0.1%
Delta Air Lines	5	1,250	0.4%
United Airlines	4	1,245	0.3%
American Airlines	7	1,209	0.6%
General Aviation	8	689	1.2%
Spirit Airlines	1	309	0.3%
Frontier Airlines	1	303	0.3%
NetJets	1	299	0.3%
DELUX PUBLIC CHARTER LLC	1	82	1.2%
CITATION 0245 LLC	1	6	16.7%
DCS AVIATION LLC	1	5	20.0%
N550WR LLC	1	2	50.0%

Airline	Right Early Turns	Total Operator Departures	% Departures with Right Early Turns
United Airlines	1	1,245	0.1%
General Aviation	4	689	0.6%
Frontier Airlines	1	303	0.3%
NetJets	2	299	0.7%

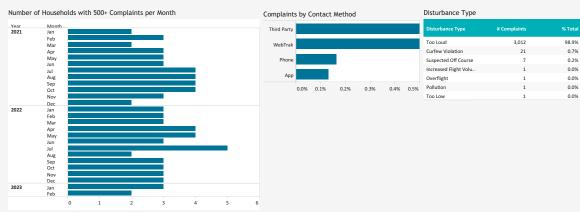
Data Disclaimer: We do our best to ensure that the data we release is complete, accurate and useful. However, because we do not create the data, and because the processing required to make the data useful is complex, we are not liable for omissions, inaccuracies or changes in the data.

NOISE COMPLAINT STATISTICS



The Authority reports all complaints.





Number of Complaints by Neighborhood
(Eobruan, 2022)

Neighborhood	Total Complaints	Total Househol
Grand Total	3,044	
Mission Beach	1,041	
Point Loma Heights	940	:
Spring Valley	449	
Sunset Cliffs	93	
Del Mar	89	
Bird Rock	77	
Muirlands	67	
Pacific Beach	57	
La Jolla Heights	50	
Loma Portal	50	
Bay Terraces	42	
Ocean Beach	29	
Roseville-Fleet Ridge	9	
La Jolla Mesa	7	
Bankers Hill	6	
Del Mar Heights	6	
Wooded Area	6	
La Mesa	5	
Casa De Oro-Mount Helix	3	
Lower Hermosa	3	
South Park	3	
Beach Barber Tract	2	
La Playa	2	
Laguna Niguel	2	
Golden Hill	1	
La Jolla Village	1	
La Presa	1	
Old Town	1	
Rancho Mirage	1	
University City	1	

