QUIETER HOME PROGRAM



Quieter Home Program As Of: 8/31/2022

Curfew Violation Review

C					
Status of Homes					
Added this Month	20				
Homes Completed this Month	28				
Estimated Homes to Complete in CY 2022	400				
Homes on Wait List	589				
Total Homes Completed	4,920				
Amount Spent on Multi-Family Units (USD) this Month	565,768				

From 2001 - 2009	. \$89.8 Million Was Spent To Complete 1,356 Homes	

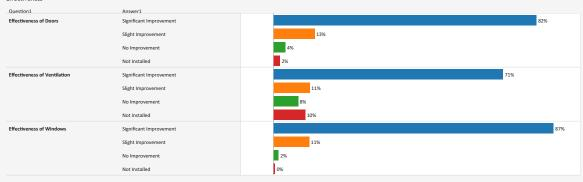
Project	Estimated Construction Start	# Homes
11.4 (QNRP)	Fall 2022	1
11.5	In Process	34
11.6	In Process	119
11.7	In Process	53
11.8	Fall 2022	112
11.9	Fall 2022	32
11.10	Winter 2023	142
11.11	Winter 2023	48
11.12	Fall 2022	52
12.1	Spring 2023	34
12.2	Summer 2023	35
12.3	Summer 2023	44
12.4 (QNRP)	Fall 2023	3
12.5 (QNRP)	Winter 2024	3
12.6	Fall 2023	63
12.7	Spring 2024	42
12.8	Spring 2024	28
12.9	Spring 2024	52

Units Completed \$20.0M As of 8/31/22 \$15.0M 200 \$5.0M \$0.0M 2018 2019 2020 2021 2022

QNRP: Quieter Non-Residential Pr..

Post – Construction Homeowner Survey Results

Effectiveness



Overall Experience

Program Boundary Maps







Pending Review

Early Turn Statistics

CURFEW VIOLATIONS



Noise Curfew Violations: Any aircraft that departs after 11:30 p.m. and before 6:30 a.m. is subject to a penalty.

Curfew Violations (July - August 2022)

Curfew Violation Review

Currew Violations (July - August 2022)							
Date, Time	Airline	Aircraft Type	Status	Year			
7/7/2022, 11:30 PM	SkyWest Airlines	E170	Pending Review	2018			
7/8/2022, 11:51 PM	Delta Air Lines	B739	Pending Review	2019			
7/11/2022, 11:43 PM	Alaska Airlines	B739	Pending Review	2020			
7/14/2022, 12:05 AM	Delta Air Lines	A321	Pending Review	2021			
7/15/2022, 11:43 PM	Alaska Airlines	B739	Pending Review	2022			
7/15/2022, 12:23 AM	Allegiant Air	A320	Pending Review				
7/22/2022, 12:32 AM	jetBlue Airways	A320	Pending Review	Airline Category			
8/6/2022, 12:25 AM	United Airlines	B738	Pending Review	N-All			
8/8/2022, 12:45 AM	American Airlines	A321	Pending Review	Violations by Air (2020 - Present)			
8/11/2022, 11:55 PM	FedEx	A306	Pending Review				
8/13/2022, 11:33 PM	Alaska Airlines	B739	Pending Review	24			
8/15/2022, 12:24 AM	Pentastar aviation	GLF4	Pending Review	6			

Annual Violations and Penalties Assessed (Year-to-Date)

Year	Total Violations	Fines Assessed
2018	60	\$254,000
2019	46	\$132,000
2020	18	\$16,000
2021	52	\$204,000
2022	58	\$520,000

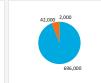


C - Cargo



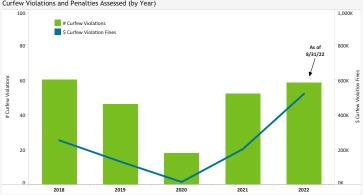
M - Mil

G - G/A



Curfew Violations and Penalties Assessed (by Year)

8/26/2022, 11:41 PM



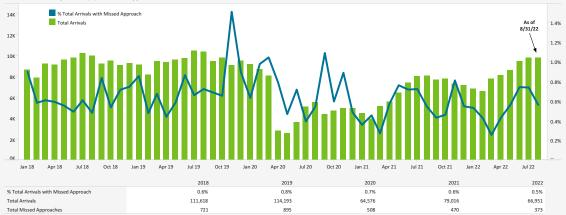
Airline Category	# Curfew Violations	\$ Curfew Violation Fines
A - Air	97	\$696,000
C - Cargo	6	\$0
G - G/A	24	\$42,000
M - Mil	1	\$2,000

MISSED APPROACH STATISTICS



Missed Approaches: A procedure to maintain safety, initiated by the pilot or Air Traffic Control (ATC) for a pilot to abandon the approach to landing.

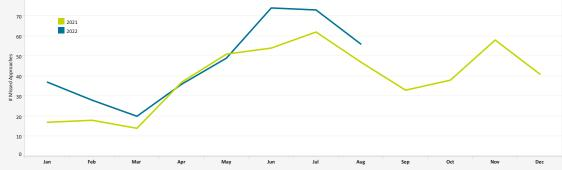
Total Arrivals Compared to (%) of Missed Approaches



Missed Approach Location Statistics

	Jur	1	Jul		Aug					
	Day	Night	Day	Night	Day	Night		Jun	Jul	
Between Noise Dot #1 - Noise Dot #2	3	1	0	1	0	1	Between 265°-295° Heading (Standard)	38	47	
Between Noise Dot #2 - JETTI	23	3	25	4	11	6	East of Airport	17	6	
Between JETTI - Noise Dot #3	6	2	16	1	12	1	Left of 265°	12	13	
Between Noise Dot #3 - Noise Dot #4	10	0	9	2	5	2	Right of 295°	7	5	
Between Noise Dot #4 - Noise Dot #5	2	0	1	0	1	0				

Total Missed Approaches

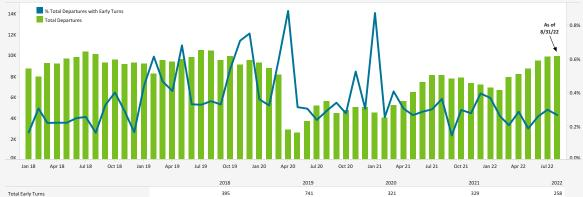


EARLY TURN STATISTICS



The Airport Authority has defined early turns as those aircraft that turn right prior to FAA Noise Dot #1 at the 295-degree heading or turn left prior to the FAA Noise Dot #3 at the 265-degree heading.





Departure Statistics				C
	Jun	Jul	Aug	
Jets Turning Left	4,251	4,454	4,595	
Between ZZ000 and Noise Dots	475	571	652	
Compliant with Nighttime departure Heading (290°)	440	530	512	
Not Nighttime Compliant - Over La Jolla	31	25	31	
Not Nighttime Compliant - Straight Out	5	8	5	
Not Nichtime Compliant Foot	0	0	0	

 Cause of Early Turns
 Jun
 Jul
 Aug

 95
 Caused by ATC Vectors
 41
 46
 41

 52
 Caused by Pilot Deviation
 1
 1
 1

 12
 Caused by Weather
 0
 0
 0

 5
 5
 0
 0
 0



Total Early Turns

40

30

2021

2022

10

Jan Feb Mar Apr May Jun Jul Aug Sep Oct Nov Dec

Over	Point Lo	ma										
40							<u> </u>				2021	
30	1							\nearrow			2022	/
20			~×						\ <u></u>		\	
0												
-	Jan	Feb	Mar	Apr	May	Jun	Jul	Aug	Sep	Oct	Nov	Dec

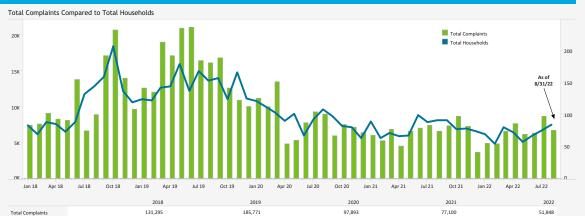
Early Turns by Operator (August 2022)							
Airline	Left Early Turns	Total Operator Departures	% Departures with Left Early Turns				
Southwest Airlines	6	6,686	0.1%				
United Airlines	3	1,723	0.2%				
Delta Air Lines	4	1,566	0.3%				
Alaska Airlines	3	1,488	0.2%				
American Airlines	3	1,321	0.2%				
General Aviation	3	866	0.3%				
NetJets	1	405	0.2%				
FedEx	1	217	0.5%				
SUNRISE ASSET MANAGEMENT LLC	1	16	6.3%				
Chrysler Aviation Inc	1	14	7.1%				
CLEMENT JAMES H JR	1	4	25.0%				
CHILDRESS HOLDINGS II LLC	1	2	50.0%				
Aeroways Inc	1	2	50.0%				

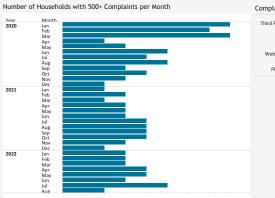
_	, , , , , ,			
s	Airline	Right Early Turns	Total Operator Departures	% Departures with Right Early Turns
5	Southwest Airlines	2	6,686	0.0%
5	SkyWest Airlines	4	1,818	0.2%
5	NetJets	1	405	0.2%
5	DELTA AIR LINES INC	1	31	3.2%
5	105 LEASING 5250038 LLC	1	8	12.5%
5	M INVESTMENTS LLC	1	7	14.3%
5	TEXTRON FINANCIAL CORP	1	4	25.0%
5	LAPIDES ALLENE R	1	4	25.0%
5	CROCKETT AVIATION INC	1	2	50.0%


NOISE COMPLAINT STATISTICS



The Authority reports all complaints.







Number of Complaints by Neighborhood

(August 2022)		
Neighborhood		Total Households
Grand Total	6,695	84
Mission Beach	3,379	5
Point Loma Heights	1,412	17
Spring Valley	454	1
Loma Portal	443	9
Sunset Cliffs	404	5
Bird Rock	162	4
La Jolla Heights	133	2
La Mesa	51	3
Pacific Beach	42	1
Ocean Beach	38	6
Roseville-Fleet Ridge	34	3
El Cerrito	25	1
Beach Barber Tract	23	2
Muirlands	18	3
Casa De Oro-Mount Helix	16	1
Bay Terraces	11	1
La Jolla Mesa	10	2
Wooded Area	8	3
Del Mar Heights	7	1
La Playa	4	2
Loma Heights	4	1
Lower Hermosa	4	1
Bay Ho	3	2
Bankers Hill	2	1
La Jolla Alta	2	1
City Heights	1	1
Del Mar	1	1
East Village	1	1
La Jolla Shores	1	1
Point Loma	1	1

Location of Complaints Santee SEE ± MYF Serra Mesa El Cajon Linda Vista La Mesa Mission Hills Lemon Grove San Diego Coronado 75 National City © 2022 Mapbox © OpenStreetMap