\$5.0M

\$0.0M

QUIETER HOME PROGRAM



Quieter Home Program As Of: 5/31/2022

Edicter Home Program As Or. 57 517 2022				
6				
400				
33				
644				
4,832				

Project	Estimated Construction Start	# Homes
11.1	In Process	48
11.2	In Process	40
11.3	In Process	102
11.4 (QNRP)	Fall 2022	1
11.5	In Process	34
11.6	Spring 2022	119
11.7	Summer 2022	53
11.8	Fall 2022	112
11.9	Fall 2022	32
11.10	Fall 2022	142
11.11	Winter 2023	48
11.12	Fall 2022	52
12.1	Winter 2023	34
12.2	Spring 2023	35
12.3	Summer 2023	44
12.4 (QNRP)	Fall 2023	3
12.5 (QNRP)	Fall 2023	3
12.6	Fall 2023	63

From 2001 – 2009, \$89.8 Million Was Spent To Complete 1,356 Homes

Money Spent
Units Completed

As of 5/31/22

\$10.0M

QNRP: Quieter Non-Residential Pr..

Overall Experience

500

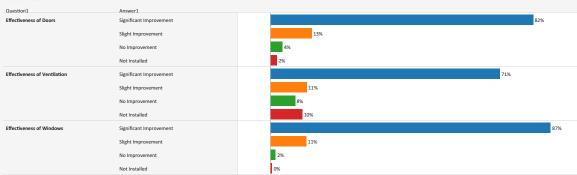
300

200

Post – Construction Homeowner Survey Results

Excellent	Satisfied	Unsatisfied
76%	22%	3%

Effectiveness



Program Boundary Maps





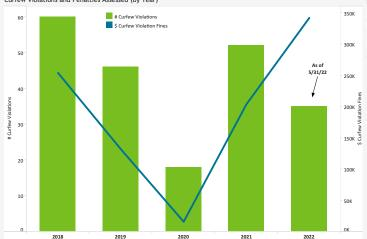


Curfew Violation Review



Noise Curfew Violations: Any aircraft that departs after 11:30 p.m. and before 6:30 a.m. is subject to a penalty.

Curfew Violations (April - May 2022) Annual Violations and Penalties Assessed (Year-to-Date) 4/2/2022, 12:50 AM Allegiant Air 2018 \$254,000 A319 Not Fined 2019 46 \$132,000 4/4/2022, 11:30 PM Delta Air Lines B738 18 4/7/2022, 12:54 AM Delta Air Lines A333 Not Fined 2020 \$16,000 4/8/2022, 12:03 AM B738 FINED - \$8,000 2021 52 \$204,000 4/9/2022, 12:22 AM FINED - \$2,000 \$342,000 Allegiant Air A319 2022 FINED - \$110,000 4/9/2022, 12:27 AM A320 jetBlue Airways 4/13/2022, 11:35 PM Alaska Airlines B739 Not Fined 4/14/2022, 11:44 PM jetBlue Airways A320 FINED - \$110,000 Airline Category G - G/A M - Mil 4/23/2022, 11:31 PM Not Fined C - Cargo 5/6/2022, 11:49 PM Pending Review Allegiant Air A320 Violations by Airline Category (2020 - Present) Fines Assessed by Airline Category (2020 - Present) Pending Review 5/9/2022, 11:32 PM Alaska Airlines B39M 5/11/2022, 11:37 PM B39M Pending Review 36.000 2,000 Pending Review Pending Review 5/14/2022, 02:12 AM International Jet Management FA7X Pending Review 5/17/2022, 11:29 PM Alaska Airlines B39M Pending Review 5/23/2022, 12:03 AM Spirit Airlines Pending Review Curfew Violations and Penalties Assessed (by Year)



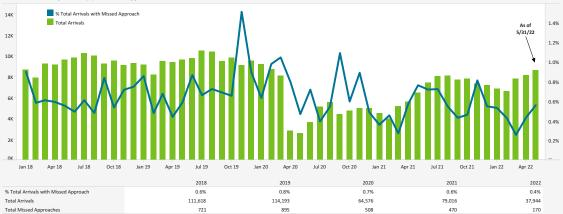
Airline Category	# Curfew Violations	\$ Curfew Violation Fines
A - Air	78	\$524,000
C - Cargo	4	\$0
G - G/A	22	\$36,000
M - Mil	1	\$2,000

MISSED APPROACH STATISTICS



Missed Approaches: A procedure to maintain safety, initiated by the pilot or Air Traffic Control (ATC) for a pilot to abandon the approach to landing.

Total Arrivals Compared to (%) of Missed Approaches



Missed Approach Location Statistics

	Ma	r	Apr		May				_	
	Day	Night	Day	Night	Day	Night		Mar	Apr	
Between Noise Dot #1 - Noise Dot #2	1	0	0	0	1	0	Between 265*-295* Heading (Standard)	12	28	
Between Noise Dot #2 - JETTI	7	1	14	1	20	2	East of Airport	5	2	
Between JETTI - Noise Dot #3	3	0	12	1	12	1	Left of 265°	2	5	
Between Noise Dot #3 - Noise Dot #4	1	0	4	0	3	0	Right of 295°	0	1	
Between Noise Dot #4 - Noise Dot #5	1	0	1	0	3	0				

Total Missed Approaches



May

23

28

15

EARLY TURN STATISTICS




The Airport Authority has defined early turns as those aircraft that turn right prior to FAA Noise Dot #1 at the 295-degree heading or turn left prior to the FAA Noise Dot #3 at the 265-degree heading.

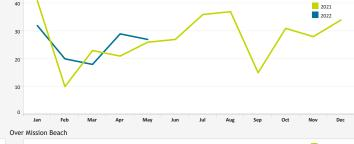
Total Departures Compared to (%) of Early Turns % Total Departures with Early Turns

Curfew Violation Review



Departure Statistics				Cause of Early Turns
	Mar	Apr	May	
Jets Turning Left	3,855	3,810	4,072	Caused by ATC Vectors
Between ZZ000 and Noise Dots	451	521	454	Caused by Pilot Deviation
Compliant with Nighttime departure Heading (290°)	352	409	401	Caused by Weather
Not Nighttime Compliant - Over La Jolla	28	44	19	
Not Nighttime Compliant - Straight Out	12	10	6	
Not Nighttime Compliant - East	5	0	0	





Over Point Loma 2021 20 Feb

2021 15 10 Feb Early Turn by Operator (May 2022)

Larty Turns by Operator (May 2	022)		
Airline	Left Early Turns	Total Operator Departures	% Departures with Left Early Turns
Southwest Airlines	5	5,309	0.1%
Alaska Airlines	1	1,481	0.1%
Delta Air Lines	2	1,288	0.2%
American Airlines	5	1,151	0.4%
General Aviation	5	792	0.6%
NetJets	1	364	0.3%
JetBlue Airwaysx	1	30	3.3%

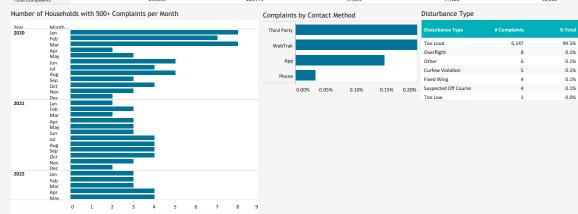
s	Airline	Right Early Turns	Total Operator Departures	% Departures with Right Early Turns
5	Southwest Airlines	1	5,309	0.0%
5	SkyWest Airlines	2	2,013	0.1%
5	Alaska Airlines	1	1,481	0.1%
5	General Aviation	1	792	0.1%
5	Japan Airlines	1	58	1.7%
5	ECLIPSE 231 LLC	1	2	50.0%

NOISE COMPLAINT STATISTICS



The Authority reports all complaints.





Number of Complaints by Neighborhood

(May 2022

Neighborhood	Total Complaints	Total Households
Grand Total	6,175	57
Mission Beach	2,011	5
Point Loma Heights	1,293	9
Spring Valley	1,016	1
Sunset Cliffs	673	3
Bird Rock	375	5
Pacific Beach	223	3
Ocean Beach	181	4
Loma Portal	156	3
Bay Terraces	74	1
La Jolla Heights	52	2
Del Mar	35	1
Beach Barber Tract	19	2
Roseville-Fleet Ridge	13	2
La Jolla Mesa	12	3
Del Mar Heights	9	1
Casa De Oro-Mount Helix	6	1
Muirlands	6	2
El Cerrito	5	1
La Jolla Shores	5	1
La Mesa	5	2
La Playa	3	2
La Jolla Village	1	1
Lower Hermosa	1	1
Midway District	1	1

Location of Complaints

