# QUIETER HOME PROGRAM

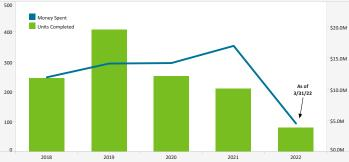



QNRP: Quieter Non-Residential Pr..

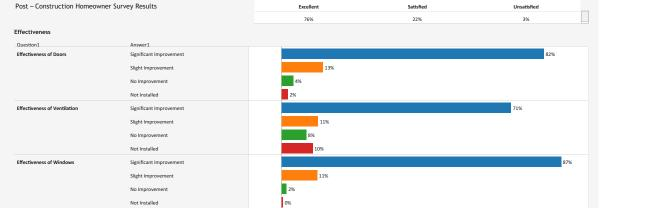
Quieter Home Program As Of: 03/31/2022	
Status of Homes	
Added this month	<u> -</u>
Estimated Homes to Complete in CY 2022	400
Homes Completed this month	41
Homes on Wait List	644
Total Homes Completed	4,734

In Process	48	
In Process	40	
In Process	102	
Spring 2022	1	
Spring 2022	34	
Spring 2022	119	
Summer 2022	53	
Summer 2022	112	
Fall 2022	32	
Winter 2022	142	
Winter 2023	48	
Winter 2022	52	
Winter 2023	34	
Spring 2023	35	
Spring 2023	44	
	In Process Spring 2022 Spring 2022 Summer 2022 Summer 2022 Fall 2022 Winter 2022 Winter 2022 Winter 2022 Winter 2022 Winter 2023 Spring 2023	In Process 102   Spring 2022 1   Spring 2022 34   Spring 2022 119   Summer 2022 53   Summer 2022 12   Fall 2027 142   Winter 2022 142   Winter 2022 142   Winter 2022 142   Winter 2023 48   Winter 2023 34   Spring 2023 35

From 2001 – 2009, \$89.8 Million Was Spent To Complete 1,356 Homes







Overall Experience

#### Program Boundary Maps



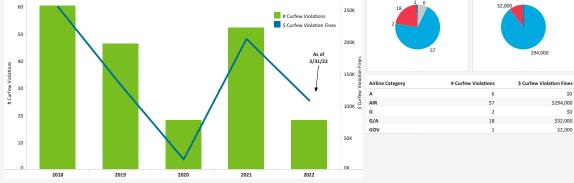
Early Turn Statistics

#### CURFEW VIOLATIONS



Noise Curfew Violations: Any aircraft that departs after 11:30 p.m. and before 6:30 a.m. is subject to a penalty.

Date, Time	Airline	Aircraft Type	Status	Year To	tal Violations	Fines Assesse
2/3/2022, 05:29 AM	CVS Pharmacy Inc.	F2TH	FINED - \$2,000	2018	60	\$254,00
/5/2022, 12:13 AM	Jet Luxe	H25B	FINED - \$2,000	2019	46	\$132,0
/15/2022, 11:51 PM	Project Finance Inc.	CL35	FINED - \$2,000	2020	18	\$16,00
/22/2022, 11:36 PM	Delta Air Lines	B738	Not Fined	2021	52	\$204,0
/23/2022, 04:53 AM	IFL Group	FA20	FINED - \$2,000	2022	18	\$108,0
28/2022, 11:46 PM	jetBlue Airways	A320	FINED - \$72,000			
3/2022, 11:57 PM	jetBlue Airways	A320	Pending Review			
/6/2022, 12:10 AM	American Airlines	B738	Pending Review			
/9/2022, 02:14 AM	Qatar Executive	GLF6	Pending Review	Airline Category		
/13/2022, 11:55 PM	American Airlines	A321	Pending Review	AIR GOV		
/20/2022, 11:52 PM	ConocoPhillips Alaska Inc	B737	Pending Review	Violations by Airline Category	Fines Assessed by Air	line Cotoron (
/23/2022, 12:25 AM	American Airlines	B738	Pending Review	(2020 - Present)	(2020 - Present)	une Category



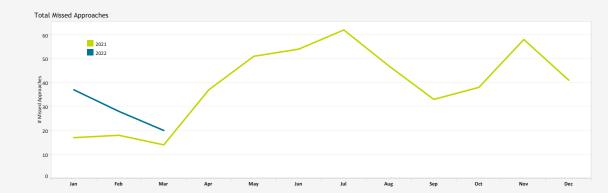
## MISSED APPROACH STATISTICS





#### Missed Approaches: A procedure to maintain safety, initiated by the pilot or Air Traffic Control (ATC) for a pilot to abandon the approach to landing.

Missed Approach Location Statistics Feb Mar Jan Jan Feb Mar Day Night Day Night Day Night Between Noise Dot #1 - Noise Dot #2 0 0 0 1 1 0 Between 265\*-295\* Heading (Standard) 29 19 12 Between Noise Dot #2 - JETTI 20 1 8 0 7 1 East of Airport 2 6 5 9 1 Left of 265° 4 2 Between JETTI - Noise Dot #3 6 2 3 0 2 Right of 295\* 3 1 0 Between Noise Dot #3 - Noise Dot #4 2 0 2 1 1 0 Between Noise Dot #4 - Noise Dot #5 0 0 1 0 0 1



### EARLY TURN STATISTICS





De

Departure Statistics				Cause of Early Turns		- 1	
	Jan	Feb	Mar		Jan	Feb	Mar
Jets Turning Left	3,490	3,278	3,854	Caused by ATC Vectors	30	20	15
Between ZZ000 and Noise Dots	466	378	451	Caused by Pilot Deviation	1	0	3
Compliant with Nighttime departure Heading (290°)	231	231	352	Caused by Weather	1	Ō	0
Not Nighttime Compliant - Over La Jolla	9	25	28				
Not Nighttime Compliant - Straight Out	4	2	12				
Not Nighttime Compliant - East	2	0	5				

Over Mission Beach









0.3% 0.1% 0.9% 50.0% 16.7% 50.0%

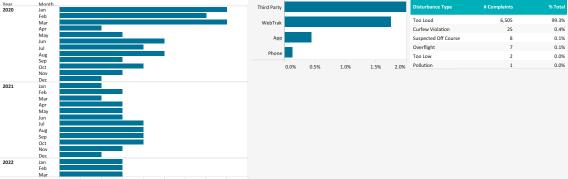
Early Turns by Operator (March 2022)				Early Turn by Operator (March 202	2)	
Airline	Left Early Turns	Total Operator Departures	% Departures with Left Early Turns	Airline	Right Early Turns	Total Operator Departures % Departures with Right
Delta Air Lines	4	1,229	0.3%	NetJets	1	310
American Airlines	3	1,259	0.2%	General Aviation	1	813
United Airlines	1	1,383	0.1%	Flexjet	1	106
SkyWest Airlines	1	1,715	0.1%	FE 47 LLC	1	2
Hawaiian Airlines	1	124	0.8%	Chrysler Aviation Inc	1	6
GOODWILL AIR LLC	1	2	50.0%	BORLAND CARYN H TRUSTEE	1	2
Ambrion Aviation Ltd	1	8	12.5%			

#### NOISE COMPLAINT STATISTICS



The Authority reports all complaints.







umber of Complain	ts by Neighborhood		ocation of Complaints	
arch 2022)	ies by neighborhood	i i		
,			UNIVERSITY CITY Marine Corps Air Station Miramar	
leighborhood	Total Complaints Total Ho			
Grand Total	6,548	78		
Aission Beach	2,084	6	(32)	
oint Loma Heights	1,893	11	La Jolia	
pring Valley	652	1	62	Santee
unset Cliffs	494	3	LAJOLLA	Junee
Pacific Beach	358	4	Kearny Mesa	
Bird Rock	357	5		s k SEE
Ocean Beach	221	7	CLAIREMONI	SEE
Del Mar	103	1		
a Jolla Heights	87	2	Serra Mesa	Fletcher Hills
ay Terraces	67	1	PACIFIC	
oma Portal	45	6	BLACH	EI C
Auirlands	37	2		
a Jolla Mesa	29	2	MISSION BEACH Linda Vista Oranivine Del Cerro	
toseville-Fleet Ridge	21	4		
leach Barber Tract	17	1		La Mesa
Casa De Oro-Mt. Helix	13	1	NORMAL	
ower Hermosa	10	1		1 1 - 5 5
lorth Park	10	1	Mission Hills CITY .	
Oel Mar Heights	6	1	DOGE AN HEIGHTS	
l Cerrito	6	1	B #AC2 · · · · · · · · · · · · · · · · · · ·	mon Grove 94
a Playa	5	1		SPRIN
a Jolla Alta	4	1		VALLEY
a Mesa	4	1		
outh Park	4	3	San Diego	LA PRESA
Jpper Hermosa	4	1	ENCANT	0
oma Heights	3	1		
Aidway District	3	1	NZY NZY	
Vooded Area	3	2	NŽY	
a Jolla	2	1	Coronado (75)	
Aiddletown	2	1	National City PARADISE	(54)
ncanto	1	1	Hitts Hattonia City Hitts	
Golden Hill	1	1		A A A A A
amul	1	1		
	1	1	© 2022 Mapbox © OpenStreetMap	