Quieter Home ProgramCurfew Violation ReviewMissed Approach StatisticsEarly Turn StatisticsNoise Complaints Statistics

QUIETER HOME PROGRAM

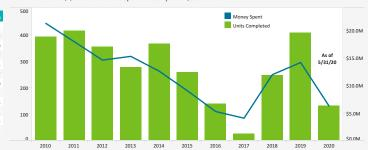


Quieter Home Program As Of: 5/31/2020

-	
Status of Homes	
Homes on Wait List	801
Homes Added to Wait List This Month	8
Homes Completed This Month	19
Total Homes Completed	4,360
Estimated Homes to Complete in CY 2020	400

From 2001 – 2009, \$89.8 Million Was Spent To Complete 1,356 Homes

Project1	Estimated Construction Start1	# Home
9.12	Underway	32
10.2	Underway	63
10.3	Summer 2020	10
10.4	Fall 2020	57
10.5	Fall 2020	13
10.6	Winter 2020	27
10.7	Winter 2020	40
10.8	Spring 2021	51
10.9	Spring 2021	18
10.10	Summer 2021	41
10.11	Fall 2021	65
10.12	Winter 2021	21



 Overall Experience

 Post − Construction Homeowner Survey Results
 Excellent
 Satisfied
 Unsatisfied

 75%
 22%
 3%

 Effectiveness

 Question1
 Answer1

 Effectiveness of Doors
 Significant Improvement
 75%

Question1	Answer1		
Effectiveness of Doors	Significant Improvement		75%
	Slight Improvement	17%	
	No Improvement	3%	
	Not Installed	1%	
Effectiveness of Ventilation	Significant Improvement	58%	
	Slight Improvement	16%	
	No Improvement	20%	
	Not Installed	6%	
Effectiveness of Windows	Significant Improvement		78%
	Slight Improvement	15%	
	No Improvement	7%	
	Not Installed	0%	

Data Disclaimer: We do our best to ensure that the data we release is complete, accurate and useful. However, because we do not create the data, and because the processing required to make the data useful is complex, we are not liable for omissions, inaccuracies or changes in the data.

2020

14

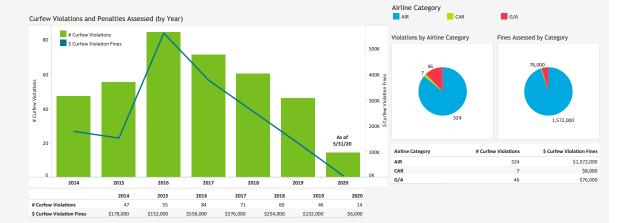
\$6,000

CURFEW VIOLATIONS



Noise Curfew Violations: Any aircraft that departs after 11:30 p.m. and before 6:30 a.m. is subject to a penalty.

Curfew Violations (May, 2020) Annual Violations and Penalties Assessed (Year-to-Date) 05/21/20, 01:41 AM Swift Air Pending Review 2014 \$178,000 05/21/20, 04:42 AM Swift Air Pending Review 2015 55 \$152,000 B733 05/22/20, 11:35 PM 84 Swift Air B738 Pending Review 2016 \$558,000 71 05/23/20, 03:21 AM Swift Air B733 Pending Review 2017 \$376,000 \$254,000 2018 46 \$132,000 2019



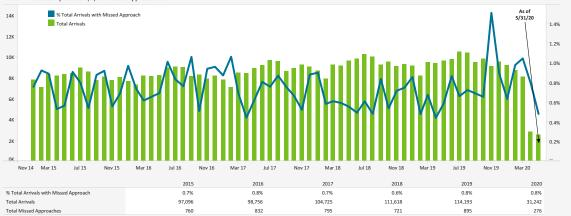
Data Disclaimer: We do our best to ensure that the data we release is complete, accurate and useful. However, because we do not create the data, and because the processing required to make the data useful is complex, we are not liable for omissions, inaccuracies or changes in the data.

MISSED APPROACH STATISTICS



Missed Approaches: A procedure to maintain safety, initiated by the pilot or Air Traffic Control (ATC) for a pilot to abandon the approach to landing.

Total Arrivals Compared to (%) of Missed Approaches

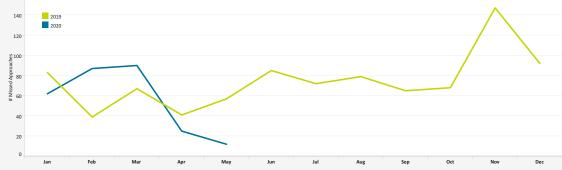


Missed Approach Location Statistics

Mar		Apr		May	
Day	Night	Day	Night	Day	Night
2	3	0	1	0	
30	11	9	3	10	
10	6	1	0	2	
5	1	1	0	0	
1	0	0	0	0	
	Day 2 30 10 5	Day Night 2 3 30 11 10 6 5 1	Day Night Day 2 3 0 30 11 9 10 6 1 5 1 1	Day Night Day Night 2 3 0 1 30 11 9 3 10 6 1 0 5 1 1 0	Day Night Day Night Day 2 3 0 1 0 30 11 9 3 10 10 6 1 0 2 5 1 1 0 0

	Mar	Apr	May
Between 265*-295* Heading (Standard)	62	14	12
East of Airport	18	9	0
Left of 265°	7	1	0
Right of 295°	3	0	0

Total Missed Approaches



Data Disclaimer: We do our best to ensure that the data we release is complete, accurate and useful. However, because we do not create the data, and because the processing required to make the data useful is complex, we are not liable for omissions, inaccuracies or changes in the data.

Mar

49

18

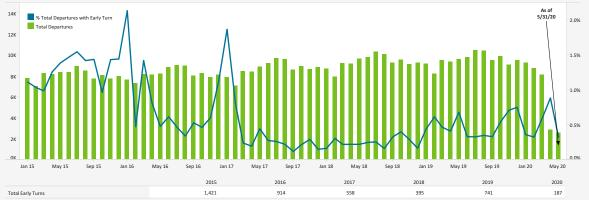
EARLY TURN STATISTICS



The Airport Authority has defined early turns as those aircraft that turn right prior to FAA Noise Dot #1 at the 295-degree heading or turn left prior to the FAA Noise Dot #3 at the 265-degree heading.

Total Departures Compared to (%) of Early Turns

Curfew Violation Review



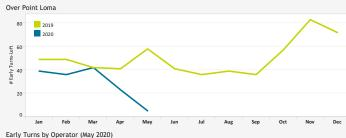
Cause of Early Turns (May 2020)

Caused by ATC Vectors

Caused by Pilot Deviation # Caused by Weather

Departure Statistics (May 2020)			
	Mar	Apr	May
Jets Turning Left	3,776	1,360	1,106
Between ZZ000 & Noise Dots	744	290	248
Compliant with Nighttime Departure Heading (290°)	366	64	10
Not Nighttime Compliant: Straight Out	11	1	0
Not Nighttime Compliant: East	0	0	0
Not Nighttime Compliant: Over La Jolla	11	6	3





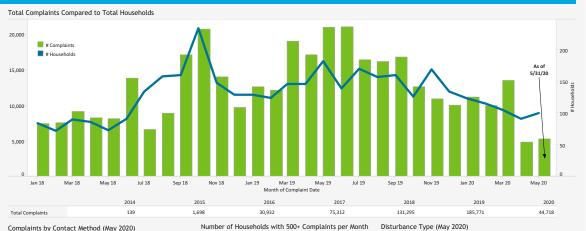


Airline	Early Turns Over Point Loma	Total Operator Departures	% Departures with Early Turns Over Point Loma
General Aviation	3	645	0.5%
United Airlines	1	291	0.3%
Southwest Airlines	1	1,898	0.1%

ver ma	Airline	Early Turns Over Mission Beach	Total Operator Departures	% Departures with Early Turns Over Mission Beach
5%	General Aviation	3	645	0.5%

NOISE COMPLAINT STATISTICS





Complaints by Contact Method (May 2020) Third Party App

Year 2018 2019 2020

Too Loud Curfew Violation 19 0.4% Suspected Off Course 0.4% 18 Overflight 0.3% Too Low 0.3% Helicopter 0.0% Pollution 0.0%

The Authority reports all complaints.

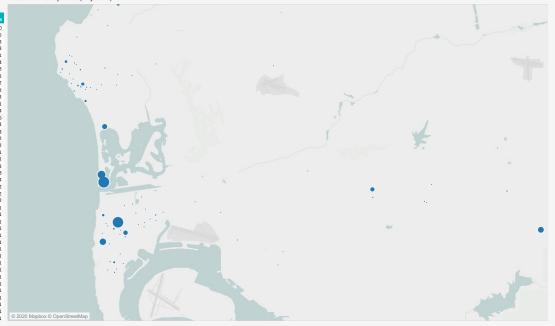


5 10 # Households GT 500 Complaints

Number	of	Complaints	by	Neighborhood
(May 20	20)			

Location of Complaints (May 2020)





Data Disclaimer: We do our best to ensure that the data we release is complete, accurate and useful. However, because we do not create the data, and because the processing required to make the data useful is complex, we are not liable for omissions, inaccuracies or changes in the data