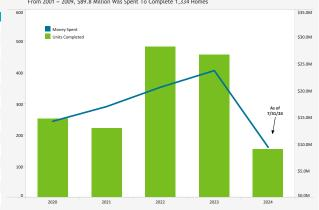
Quieter Home Program	Curfew Violation Review	Missed Approach Statistics	Early Turn Statistics	Noise Complaints Statistics

Quieter Home Program As Of: 7/31/2024	
Status of Homes	
Homes Completed this Month	
Added this Month	2
Estimated Homes to Complete in CY 2024	30
Homes on Wait List	46
Total Homes Completed	5,75
Amount Sport on Multi Family Heits (HSD) this Month	32.50

From 2001 – 2009, \$89.8 Million Was Spent To Complete 1,334 Homes

12.5 (QNRP)		
	HOLD for PA	3
12.9	In Process	36
12.12	In Process	29
13.1	Summer 2024	30
13.2	Fall 2024	35
13.3	Fall 2024	25
13.4	Fall 2024	24
13.5	Winter 2024	20
13.6	Winter 2025	33
13.7	Winter 2025	27
13.8	Spring 2025	32
13.9	Spring 2025	30
13.10	Summer 2025	28
13.11	Summer 2025	25
13.12	Fall 2025	25



# Program Boundary Maps

QNRP: Quieter Non-Residential Program







Data Disclaimer: We do our best to ensure that the data we release is complete, accurate and useful. However, because we do

#### CLIPEEW VIOLATIONS

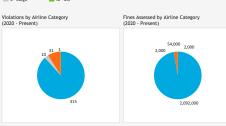
Curfew Violations (June - July 2024)

Annual Violations and Penalties Assessed (Year-to-Date)

Fines Assessed	Total Violations	Year
\$16,000	18	2020
\$204,000	52	2021
\$804,000	89	2022
\$1,004,000	141	2023
\$124,000	59	2024

Noise Curfew Violations: Any aircraft that departs after 11:30 p.m. and before 6:30 a.m. is subject to a penalty.

Currew violations (June	- July 2024)		
Date, Time	Airline	Aircraft Type	Status
6/4/2024, 11:45 PM	American Airlines	B738	Not Fined
6/15/2024, 12:10 AM	Frontier Airlines	A20N	FINED - \$2,000
6/16/2024, 11:48 PM	Alaska Airlines	B739	Pending Review
6/20/2024, 11:55 PM	Air Canada	BCS3	FINED - \$6,000
6/21/2024, 12:25 AM	Alaska Airlines	B739	FINED - \$40,000
6/29/2024, 12:29 AM	Delta Air Lines	A21N	Not Fined
6/30/2024, 11:39 PM	Delta Air Lines	A21N	Not Fined
6/30/2024, 11:55 PM	jetBlue Airways	A321	Not Fined
6/30/2024, 11:57 PM	jetBlue Airways	A320	Not Fined
7/8/2024, 11:56 PM	Air Canada	BCS3	Pending Review
7/8/2024, 12:42 AM	Clay Lacy Aviation	GLF5	Pending Review
7/10/2024, 11:50 PM	Delta Air Lines	A21N	Pending Review
7/10/2024, 12:08 AM	jetBlue Airways	A320	Pending Review
7/12/2024, 11:45 PM	Spirit Airlines	A20N	Pending Review
7/12/2024, 12:39 AM	Delta Air Lines	A21N	Pending Review
7/14/2024, 11:39 PM	Delta Air Lines	A321	Pending Review
7/16/2024, 11:31 PM	Delta Air Lines	A21N	Pending Review
7/16/2024, 12:47 AM	BestFly	GLF V	Pending Review
7/17/2024, 11:34 PM	United Airlines	B738	Pending Review
7/18/2024, 11:37 PM	Alaska Airlines	B39M	Pending Review
7/19/2024, 11:59 PM	Delta Air Lines	A321	Pending Review
7/20/2024, 12:14 AM	Delta Air Lines	A21N	Pending Review
7/20/2024, 12:36 AM	Delta Air Lines	A321	Pending Review
7/21/2024, 12:29 AM	United Airlines	B38M	Pending Review
7/22/2024, 12:20 AM	Delta Air Lines	B738	Pending Review
7/23/2024, 01:16 AM	Delta Air Lines	A321	Pending Review
7/23/2024, 11:33 PM	United Airlines	B738	Pending Review
7/23/2024, 11:47 PM	Delta Air Lines	A21N	Pending Review
7/23/2024, 12:10 AM	Alaska Airlines	B39M	Pending Review
7/23/2024, 12:46 AM	Delta Air Lines	A321	Pending Review
7/29/2024, 12:09 AM	Delta Air Lines	A21N	Pending Review



Airline Category	# Curfew Violations	\$ Curfew Violation Fines
A - Air	315	\$2,092,000
C - Cargo	10	\$2,000
G-G/A	31	\$54,000
M - Mil	1	\$2,000

# 

7/30/2024, 12:07 AM American Airlines A321 Pending Review

Data Disclaimer: We do our best to ensure that the data we release is complete, accurate and useful. However, because we do not create the data, and because the processing required to make the data useful is complex, we are not liable for omissions, inaccuracies or changes in the data.

Pending Review

### MISSED APPROACH STATISTICS



# Missed Approach Location Statistics

	May		Jun		Jul		Jul					
	Day	Night	Day	Night	Day	Night		May	Jun	Jul		
Between Noise Dot #1 - Noise Dot #2	1	0	1	2	1	4	Between 265*-295* Heading (Standard)	40	61	48		
Between Noise Dot #2 - JETTI	21	1	29	2	17	2	East of Airport	15	6	6		
Between JETTI - Noise Dot #3	15	2	26	1	21	3	Left of 265*	23	24	18		
Between Noise Dot #3 - Noise Dot #4	17	2	19	0	14	2	Right of 295*	1	9	5		
Between Noise Dot #4 - Noise Dot #5	4	0	4	0	2	0						

# Total Missed Approaches

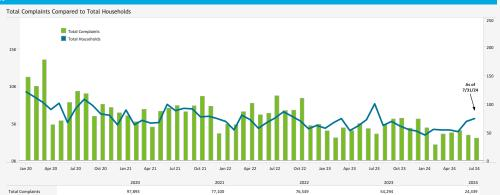


Data Disclaimer: We do our best to ensure that the data we release is complete, accurate and useful. However, because we do not create the data, and because the processing required to make the data useful is complex, we are not liable for omissions, inaccuracies or changes in the data.

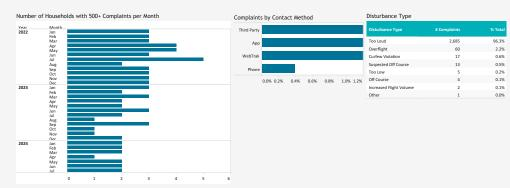
#### EARLY TURN STATISTICS Total Departures Compared to (%) of Early Turns % Total Departures with Early Turns Total Departures 14K 12K 10K 8K 6K The Airport Authority has defined early turns as those aircraft that turn right prior to FAA Noise Dot #1 at the 295-degree heading or turn left prior to the FAA Noise Dot #3 at the 265-degree heading. 4K 0.2% Total Early Turns Departure Statistics Cause of Early Turns May 5,040 5,196 5,368 Caused by ATC Vectors Jets Turning Left 525 733 Between ZZ000 and Noise Dots 756 Caused by Pilot Deviation Compliant with Nighttime departure Heading (290° 473 574 Caused by Weather Not Nighttime Compliant - Over La Jolla Not Nighttime Compliant - Straight Out 35 28 Not Nighttime Compliant - East Total Early Turns 2023 Over Point Loma Over Mission Beach 20 2023 2023 Early Turns by Operator (July 2024) Early Turns by Operator (July 2024) Southwest Airlines 6,178 SkyWest Airlines 2,202 0.1% SkyWest Airlines 2,202 0.0% 0.2% Alaska Airlines 2,128 0.1% Alaska Airlines 2,128 General Aviation 804 0.2% United Airlines 1,731 0.3% Jazz 184 1.1% 1,612 Delta Air Lines 1,597 0.3% American Airlines General Aviation 804 0.5% 576 0.2% Frontier Airlines 0.7% NetJets jetBlue Airways World Atlantic Airlines 12.5% Continental Flight Mgt LLC 25.0% JAG AVIATION ENTERPRISES LLC 50.0% CONTRAILS 35 LLC 50.0%

Data Disclaimer: We do our best to ensure that the data we release is complete, accurate and useful. However, because we do not create the data, and because the processing required to make the data useful is complex, we are not liable for omissions, inaccuracies or changes in the data.

### NOISE COMPLAINT STATISTICS



The Authority reports all complaints.



Number of Complaints by Neighborhood (July 2024) Location of Complaints Lakeside Grand Total 3,035 Grand Total
Mission Beach
Sunset Cliffs
Spring Valley
Point Loma Heights
Ocean Beach
Muirlands
Bay Terraces
La Mesa
Loma Portal
Wooded Area 1,271 561 417 335 169 Santee El Cajon 805 Wooded Area Beach Barber Tract Pacific Beach La Mesa Pacific Beach
Casa De Oro-Mount He
Bird Rock
La Jolla Heights
Roseville - Fieet Ridge
Lower Hermosa
Bankers Hill
Del Mar Heights
La Jolla Alta
Middletown
Mission Valley East
Point toma
South Park
Del Mar Mount Helix 805 Ken Redwood Village Lemon Grove San Diego Coronado Del Mar El Cerrito Laguna Niguel Lincoln Park Midway District Old Town Chula Vista

Data Disclaimer: We do our best to ensure that the data we release is complete, accurate and useful. However, because we do not create the data, and because the processing required to make the data useful is complex, we are not liable for omissions, inaccuracies or changes in the data