### **OUIETER HOME PROGRAM**



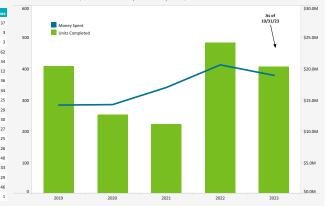
QNRP: Quieter Non-Residential Program

Ouieter	Home	Program	∆s Of•	10/31	/2023

Quieter Home Frogram As Or. 1075172025			
Status of Homes			
Homes Completed this Month	10		
Added this Month	14		
Homes on Wait List	376		
Estimated Homes to Complete in CY 2023	400		
Total Homes Completed	5,552		
Amount Spent on Multi-Family Units (USD) this Month	36,548		

From 2001 – 2009, \$89.8 Million Was Spent To Complete 1,334 Homes

Project	Estimated Construction Start	# Homes
12.3	In Process	37
12.4 (QNRP)	Winter 2024	3
12.5 (QNRP)	Summer 2024	3
12.6	In Process	62
12.7	In Process	34
12.8	Winter 2023	12
12.9	Spring 2024	36
12.10	Winter 2024	34
12.11	Spring 2024	25
12.12	Spring 2024	29
13.1	Summer 2024	30
13.2	Summer 2024	27
13.3	Fall 2024	25
13.4	Fall 2024	26
13.5	Winter 2024	48
13.6	Winter 2025	33
13.7	Winter 2025	29
13.8	Spring 2025	46
13.12 (QNRP)	Summer 2025	1



# Program Boundary Maps







Data Disclaimer: We do our best to ensure that the data we release is complete, accurate and unful. However, because we do not create the data, and because the processing required to make the data unful is complex, we are not liable for omissions, inaccuracies or changes in the data.

#### **CURFEW VIOLATIONS**



Noise Curfew Violations: Any aircraft that departs after 11:30 p.m. and before 6:30 a.m. is subject to a penalty.

# Curfew Violations (September - October 2023) Annual Violations and Penalties Assessed (Year-to-Date)

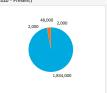
Date, Time	Airline	Aircraft Type	Status	
9/3/2023, 02:03 AM	Allegiant Air	A320	Pending Review	
9/11/2023, 11:42 PM	jetBlue Airways	A321	Pending Review	
9/18/2023, 11:55 PM	SkyWest Airlines	E75L	Pending Review	
9/24/2023, 12:35 AM	jetBlue Airways	A320	Pending Review	
9/26/2023, 12:28 AM	jetBlue Airways	A321	Pending Review	
10/5/2023, 11:49 PM	American Airlines	B738	Pending Review	
10/7/2023, 11:39 PM	jetBlue Airways	A320	Pending Review	
10/8/2023, 03:15 AM	Null	GALX	Pending Review	
10/8/2023, 11:45 PM	jetBlue Airways	A320	Pending Review	
10/15/2023, 12:29 AM	XOJET Inc	CL30	Pending Review	
10/16/2023, 11:41 PM	Null	GLF4	Pending Review	
10/18/2023, 11:54 PM	SkyWest Airlines	E75L	Pending Review	
10/28/2023 11:50 PM	Alaska Airlines	R3QM	Panding Review	



Violations by Airline Category (2020 - Present)







Cur	few \	iolations and Pe	nalties Assessed	(by Year)			
	180						1,400K
	160	# Curfew \	/iolations /iolation Fines			As of 10/31/23	-1,200K
	140					4	1,000K
	120						
# Curfew Violations	100						\$ Curfew Violation Fines
# Curfey	80			,			S Curfew V
	60						-400K
	40						- 200K
	20						200K
	0	2020	2019	2021	2022	2023	OK

 Actine Category
 # Curfew Violations
 \$ Curfew Violations Fines

 A - Air
 242
 \$1,834,000

 C - Cargo
 10
 \$2,000

 G - G/A
 29
 \$48,000

 M - Mili
 1
 \$2,000

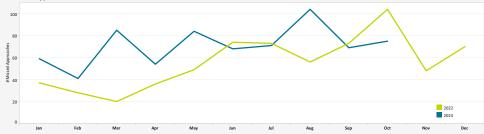
Data Disclaimer: We do our best to ensure that the data we release is complete, accurate and unful. However, because we do not create the data, and because the processing required to make the data unful is complex, we are not liable for omissions, inaccuracies or changes in the data.

### MISSED APPROACH STATISTICS



Missed Approaches: A procedure to maintain safety, initiated by the pilot or Air Traffic Control (ATC) for a pilot to abandon the approach to landing.



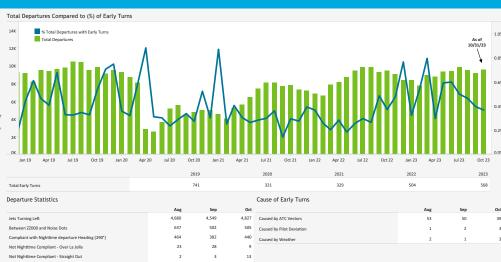


Data Disclaimer: We do our best to ensure that the data we release is complete, accurate and uniful. However, because we do not create the data, and because the processing required to make the data uniful is complex, we are not liable for omissions, inaccuracies or changes in the data.

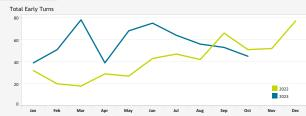
### EARLY TURN STATISTICS

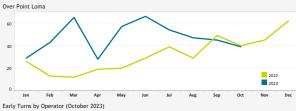



The Airport Authority has defined early turns as those aircraft that turn right prior to FAA Noise Dot #1 at the 295-degree heading or turn left prior to the FAA Noise Dot #3 at the 265-degree heading.











zary rans by operator (october 2025)					
Airline		Total Operator Departures	% Departures with Left Early Turns		
Southwest Airlines	6	6,271	0.1%		
United Airlines	3	1,900	0.2%		
Delta Air Lines	9	1,637	0.5%		
Alaska Airlines	2	1,589	0.1%		
American Airlines	6	1,503	0.4%		
General Aviation	4	817	0.5%		
Frontier Airlines	1	473	0.2%		
jetBlue Airways	3	361	0.8%		
Flexjet	1	160	0.6%		
Swift Air	1	60	1.7%		
Delta Private Jets	1	12	8.3%		
GOODYEAR LEASING INC	1	8	12.5%		
CAPITAL CITY JET CENTER INC	1	2	50.0%		

Airline	Right Early Turns	Total Operator Departures	% Departures with Right Early Turns
NetJets	1	378	0.3%
Jazz	1	110	0.9%
Chrysler Aviation Inc	1	18	5.6%
Delta Private Jets	1	12	8.3%
JULIET PAPA FOX	1	2	50.0%
ESPINOSA ARNULFO B	1	2	50.0%

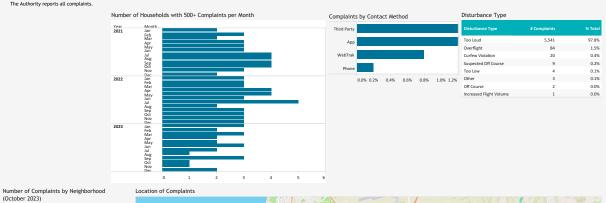
Data Disclaimer: We do our best to ensure that the data we release is complete, accurate and useful. However, because we do not create the data, and because the processing required to make the data useful is complex, we are not liable for omissions, inaccuracies or changes in the data

## DISE COMPLAINT STATISTICS



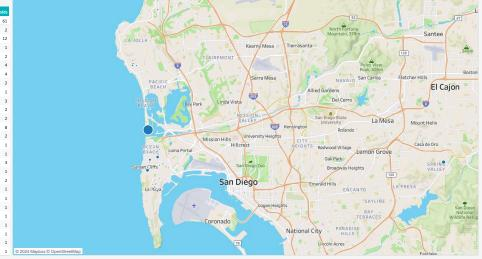


The Authority reports all complaints.



Grand Total 3,733 Point Loma Heights 558 Spring Valley Sunset Cliffs Bird Rock 378 116 Ocean Beach La Jolla Heights Del Mar Muirlands Pacific Beach Loma Portal Wooded Area Beach Barber Tract Bay Terraces Roseville-Fleet Ridge Casa De Oro-Mount Helix Del Mar Heights Lower Hermo

East Village Golden Hill La Playa



plete, accurate and useful. However, because we do not create the data, and because the processing required to make the data useful is c Data Disclaimer: We do our best to ensure that the data we release is o