# QUIETER HOME PROGRAM



#### Quieter Home Program As Of: 7/31/2022

Curfew Violation Review

Z				
3				
27				
400				
600				
4,892				
454,670				

From 2001 - 2009, \$89.8 Million Was Spent To Complete 1,356 Homes

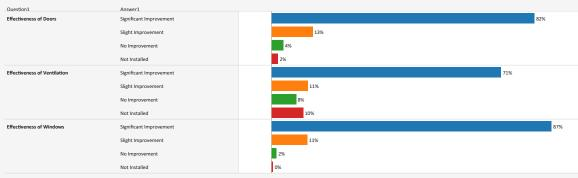


Units Completed \$20.0M As of 7/31/22 400 \$15.0M 200 \$5.0M \$0.0M 2018 2019 2020 2021 2022

QNRP: Quieter Non-Residential Pr..

#### Post – Construction Homeowner Survey Results

### Effectiveness



Overall Experience

#### Program Boundary Maps







Data Disclaimer: We do our best to ensure that the data we release is complete, accurate and useful. However, because we do not create the data, and because the processing required to make the data useful is complex, we are not liable for omissions, inaccuracies or changes in the data

# **CURFEW VIOLATIONS**



Noise Curfew Violations: Any aircraft that departs after 11:30 p.m. and before 6:30 a.m. is subject to a penalty.

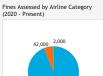
#### Curfew Violations (June - July 2022) Annual Violations and Penalties Assessed (Year-to-Date)

Date, Time	Airline	Aircraft Type	Status	Year
6/6/2022, 11:30 PM	FedEx	A306	Not Fined	2018
6/6/2022, 11:49 PM	Alaska Airlines	B738	FINED - \$40,000	2019
6/9/2022, 11:30 PM	SkyWest Airlines	E170	FINED - \$40,000	2020
6/17/2022, 12:04 AM	Delta Air Lines	B738	FINED - \$6,000	2021
6/18/2022, 12:18 AM	Delta Air Lines	B739	FINED - \$10,000	2022
6/20/2022, 11:30 PM	Southwest Airlines	B737	FINED - \$2,000	
6/20/2022, 11:36 PM	Southwest Airlines	B737	FINED - \$6,000	
6/22/2022, 11:31 PM	Alaska Airlines	B739	Not Fined	Airline Ca
6/24/2022, 11:58 PM	American Airlines	A321	FINED - \$2,000	A - A
6/27/2022, 11:43 PM	Jet Aviation Business Jets LTD	GLF6	FINED - \$2,000	Violatio
7/7/2022, 11:30 PM	SkyWest Airlines	E170	Pending Review	(2020 -
7/8/2022, 11:51 PM	Delta Air Lines	B739	Pending Review	
7/11/2022, 11:43 PM	Alaska Airlines	B739	Pending Review	
7/14/2022, 12:05 AM	Delta Air Lines	A321	Pending Review	
7/15/2022, 11:43 PM	Alaska Airlines	B739	Pending Review	
7/15/2022, 12:23 AM	Allegiant Air	A320	Pending Review	





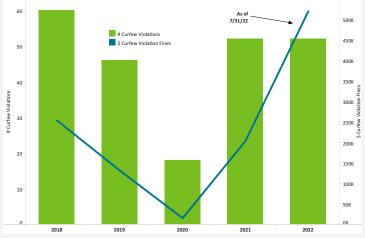
G - G/A M - Mil



#### Curfew Violations and Penalties Assessed (by Year)

7/22/2022, 12:32 AM

Curfew Violation Review



Airline Category # Curfew Violations \$ Curfew Violation Fines A - Air C - Cargo 93 \$696,000 G-G/A \$42,000 M - Mil \$2,000

Data Disclaimer: We do our best to ensure that the data we release is complete, accurate and useful. However, because we do not create the data, and because the processing required to make the data useful is complex, we are not liable for omissions, inaccuracies or changes in the data

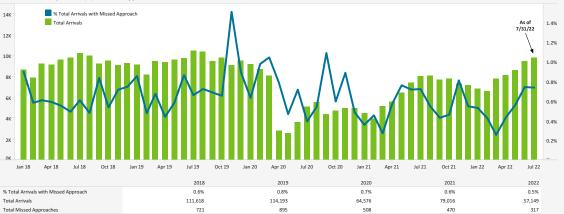
Pending Review

# MISSED APPROACH STATISTICS



Missed Approaches: A procedure to maintain safety, initiated by the pilot or Air Traffic Control (ATC) for a pilot to abandon the approach to landing.

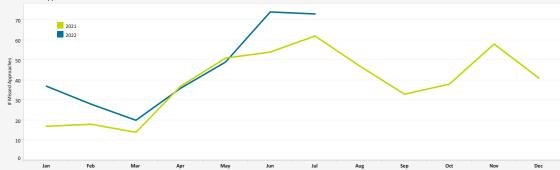
# Total Arrivals Compared to (%) of Missed Approaches



### Missed Approach Location Statistics

	May	,	Jun		Jul		Jul					
	Day	Night	Day	Night	Day	Night		May	Jun	Jul		
Between Noise Dot #1 - Noise Dot #2	1	0	3	1	0	1	Between 265°-295° Heading (Standard)	36	38	47		
Between Noise Dot #2 - JETTI	20	2	23	3	25	4	East of Airport	2	17	6		
Between JETTI - Noise Dot #3	12	1	6	2	16	1	Left of 265°	6	12	13		
Between Noise Dot #3 - Noise Dot #4	3	0	10	0	9	2	Right of 295"	5	7	5		
Retween Noise Dot #4 - Noise Dot #5	3	0	2	0	1	0						

#### Total Missed Approaches



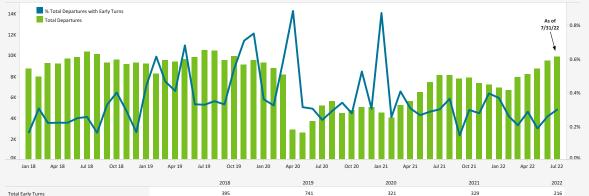
Data Disclaimer: We do our best to ensure that the data we release is complete, accurate and useful. However, because we do not create the data, and because the processing required to make the data useful is complex, we are not liable for omissions, inaccuracies or changes in the data.

# EARLY TURN STATISTICS



The Airport Authority has defined early turns as those aircraft that turn right prior to FAA Noise Dot #1 at the 295-degree heading or turn left prior to the FAA Noise Dot #3 at the 265-degree heading.

# Total Departures Compared to (%) of Early Turns



Departure Statistics				Cause of Early Turns
	May	Jun	Jul	
Jets Turning Left	4,075	4,251	4,454	Caused by ATC Vectors
Between ZZ000 and Noise Dots	454	475	571	Caused by Pilot Deviation
Compliant with Nighttime departure Heading (290°)	401	440	530	Caused by Weather
Not Nighttime Compliant - Over La Jolla	19	31	25	
Not Nighttime Compliant - Straight Out	6	5	8	
Not Nighttime Compliant - East	0	0	0	

Noise Dot 81

Noise Dot 81

Noise Dot 81

Noise Dot 81

Noise Dot 84

Noise Dot 84

Noise Dot 84



23

41

# Over Point Loma 40 2021 2021 2022 10 Jan Feb Mar Apr May Jun Jul Aug Sep Oct Nov Dec

2021

Jan Feb Mar Apr May Jun Jul Aug Sep Oct Nov

Early Turn by Operator (July 2022)

Early Turns by Operator (July 20	022)		
Airline	Left Early Turns	Total Operator Departures	% Departures with Left Early Turns
Southwest Airlines	7	6,728	0.1%
SkyWest Airlines	3	2,027	0.1%
United Airlines	6	1,746	0.3%
Delta Air Lines	4	1,534	0.3%
Alaska Airlines	2	1,514	0.1%
American Airlines	4	1,321	0.3%
General Aviation	4	789	0.5%
Spirit Airlines	1	434	0.2%
jetBlue Airways	1	336	0.3%
Frontier Airlines	2	324	0.6%
UPS Airlines	1	62	1.6%
Westlet	1	60	1.7%
British Airways	1	54	1.9%
Lufthansa	1	42	2.4%
SALE REPORTED	1	6	16.7%

Airline	Right Early Turns	Total Operator Departures	% Departures with Right Early Turns
Southwest Airlines	2	6,728	0.0%
SkyWest Airlines	1	2,027	0.0%
Delta Air Lines	1	1,534	0.1%
NetJets	1	358	0.3%
jetBlue Airways	1	336	0.3%
Chrysler Aviation Inc	1	12	8.3%
Reno Flying Service	1	2	50.0%

Data Disclaimer: We do our best to ensure that the data we release is complete, accurate and useful. However, because we do not create the data, and because the processing required to make the data useful is complex, we are not liable for omissions, inaccuracies or changes in the data.

### NOISE COMPLAINT STATISTICS



The Authority reports all complaints.



64

24

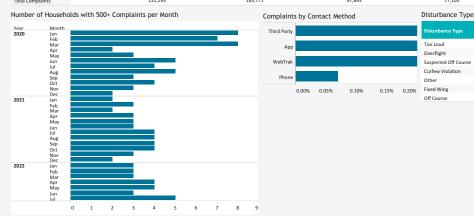
0.7%

0.3% 0.1%

0.0%

0.0%

Lakeside



Number of Complaints by Neighborhood (July 2022)

Location of Complaints

1 © 2022 Mapbox © OpenStreetMap

Grand Total 3,910 Point Loma Heights 1,611 971 Loma Portal Sunset Cliffs 744 Spring Valley 640 Pacific Beach 157 Bird Rock 141 118 97 63 La Mesa Ocean Beach 49 Beach Barber Tract 47 La Jolla Mesa 30 El Cerrito 25 Muirlands 17 Del Mar Heights Casa De Oro-Mount Helix Lower Hermosa La Playa

Bay Terraces

La Jolla Alta

Loma Heights

South Park

Midway District

La Jolla

LA JOLLA

Kearry Mesa

Tierrasanta

Missien Trails

Regional Park

SEE

Fletcher Hills

El Cajon

Normal

HEIGHTS

La Mésa

PARADISE HILLS

National City

Data Disclaimer: We do our best to ensure that the data we release is complete, accurate and useful. However, because we do not create the data, and because the processing required to make the data useful is complex, we are not liable for omissions, inaccuracies or changes in the data.

Coronado 75